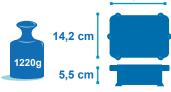
WSN COORDINATOR - IEEE 802.15.4 & ETHERNET / OUTDOOR & RUGGED VERSION

/APPLICATIONS



made 20,2 cm

Germany



FEATURED VIDEO



BeanGateway® (Outdoor Version) main presentation video

TECHNICAL NOTE



TN_RF_009 - «BeanGateway® management on LAN infrastructure»

USER MANUAL



BeanGateway® user manual

APPLICATIONS

- Remote sites (solar & wind energy farm, water/ gas pipeline, mountains, water power plant ...)
- · WSN in harsh industrial environment
- · Embedded Measurement

SELECTION GUIDE

BeanGateway® Selection Guide

HOW DOES IT WORK?



// MAIN FEATURES



Wireless technology IEEE 802.15.4



Ethernet/LAN interface with a server



Advanced UPS (Uninterruptible power supply) with integrated rechargeable Lithium battery



Watertight (IP67) & Robust Aluminum Enclosure

//A MULTI-PROTOCOL WSN COORDINATOR

The BeanGateway® Ethernet is used to build and manage Beanair® wireless sensor network. It can manage queues for every network element (BeanDevice®). As a gateway, it controls the external access to the network through a highly secured authentication procedure. It supports the conversion of data exchanged, compression and IP connectivity with the network thereby reducing the intelligence required in these platforms, maintenance and therefore the associated cost.

The BeanGateway® Ethernet is also equipped with various communication interfaces with the customers IT infrastructure (RS232, Ethernet - TCP / IP / UDP / DHCP / DNS). With a client application TCP / IP, it can easily connect to a local application server (via the Ethernet) .

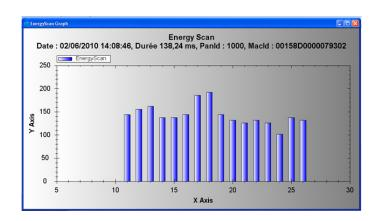


//ADVANCED UNINTERRUPTIBLE POWER SUPPLY (UPS)

The BeanGateway® Ethernet operates with an external power supply (DC 8-28V). An integrated rechargeable battery with a capacity of 950mAh is used as an UPS battery (uninterruptible power supply). The internal battery provides instantaneous protection from external power supply interruptions, the wireless sensor network activity & Ethernet LAN activity are maintained during this time (3h00 to 3h30 approximately).



//EMBEDDED WSN DIAGNOSTIC TOOL



The <u>BeanGateway® Ethernet</u> provides a WSN diagnotic tool useful for resolving some common networking troubleshooting:

- Energy Scan for choosing the more appropriate RF Channel
- BeanDevice® PER (Packet Error Rate) calculation
- LQI (Link Quality Indicator) between the BeanGateway® Ethernet and the BeanDevice®

The Energy Scan allows the user to know the network quality on each Radio channel. This operation allows the user to choose the appropriate RF channel on a site where the WSN is deployed.

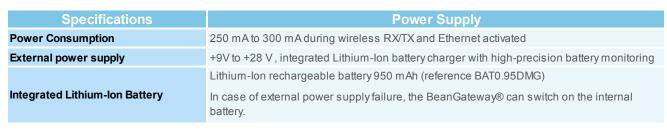


BGTW-ETH-OUT

Specifications	Wireless Sensor Network Coordinator
Wireless Stack	IEEE 802.15.4
WSN Topology	IEEE 802.15.4 Peer-to-peer/ Star
Antenna Diversity	Self-managed antenna diversity function
Data rate	250 Kbits/s
RF Characteristics	ISM 2.4 GHz – 16 Channels
RF Transmit power	Configurable transmit power: +0,5 dBm to +20 dBm
Receiver sensitivity	-95,5 dBm to -101 dBm
Encryption	AES 128 bits (integrated AES coprocessor)
Maximum Radio Range	1 km (L.O.S.)
WSN Diagnostic tool	· Energy Scan for choosing a suitable RF Channel
	BeanDevice® PER (Packet Error Rate) calculation LQI (Link Quality Indicator) between the BeanGateway® GSMGPRS and the BeanDevice®
	· RF channels Blacklist

Specifications	Ethernet/LAN Network
Network/Transport Protocol	Client TCP/IP, UDP, DNS, DHCP
Data Link Protocol	Ethernet / Fast-Ethernet with auto-uplink (MDI/MDI-X auto) - IEEE 802.3x
IP Addressing	Dynamic (DHCP) or static
IP configuration	LAN parameters (DNS, DHCP, Keep Alive) are configurable from the BeanScape® (RS232 Interface or UDP/Ethernet Interface).


Specifications	Physical & Environmental
Dimensions (L x I x h)	202 mm x142 mm x 55 mm
Enclosure/Finish	· Aluminium alloy ADC12 black finish
	· Wall mounting holes (outside the sealing area)
IP Ratings	IP67
Weight	1220g
Connectors	\cdot Power supply connector: M8-3P female socket, Ratings IP67, Contact brass with gold plated
	· Ethernet connector : RJ45 Female, Ratings IP67, Contact copper alloy with gold plated
	· Antenna connector: N-Type female, Ratings IP67
	· ON/OFF push button : Latching push-button, Ratings IP67
	· Network context push button: momentary push-button, Ratings IP67
Operating temperature	-20 °C to +75 °C – with Integrated internal temperature sensor (resolution 0.125 °C)
Norms	CE Labeling directive R&TTE (Radio) , ETSI EN 300 328 , ROHS - Directive 2002/95/EC, FCC Part 15



Specifications	Accessories
2.4 GHz Antennas	 High gain antenna 5,5 dBi V.S.W.R: 1.5:1 Connector: N-Type (Watertight)
Ethernet Cable	RJ45 Male waterproof connector (casing side only) Cable length: 3 meters
Wall plug-in power supply	Wall plug-in, Switchmode power Supply 12V @ 1,25A
Connectors cap	M8-3P cap

Specifications	Options
	All the User data are stored on an external memory (Micro-SD® technology):
Embedded File System on Micro-SD®	\cdot Measurement storage for Wireless Sensor Network (network configuration, measurement, alarms notifications $\ldots)$;
	· Maximum storage capacity (2Go)
	· CSV files management (for exporting data on Excel® and Access®)

//BEANGATEWAY REAR VIEW



Product specifications are subject to change without notice. Contact Beanair for latest specifications.

//CONTACT US

FOR MORE INFORMATIONS:

sales@beanair.com

Visit our website : <u>www.beanair.com</u>
Visit our blog : <u>www.industrial-wsn.com</u>

OUR YOUTUBE CHANNEL:



Watch our featured videos on Youtube

VISIT OUR WEBSITES



